
# **EDS-G509 Series**

## -9G-port full Gigabit managed Ethernet switches



## **:** Introduction

The EDS-G509 is equipped with 9 Gigabit Ethernet ports and up to 5 fiber optic ports, making it ideal for upgrading an existing network to Gigabit speed or building a new full Gigabit backbone. Gigabit transmission increases bandwidth for higher performance and transfers large amounts of video, voice, and data across a network quickly. Redundant Ethernet Turbo Ring, Turbo Chain, RSTP/STP,

### Features and Benefits

- Command Line Interface (CLI) for quickly configuring major managed functions
- IPv6 Ready logo awarded (IPv6 Logo Committee certified)
- Software-based IEEE 1588 PTPv2 (Precision Time Protocol) for time synchronization of networks
- DHCP Option 82 for IP address assignment with different policies
- Support EtherNet/IP and Modbus/TCP protocols for device management and monitoring
- Compatible with PROFINET protocol for transparent data transmission
- Turbo Ring and Turbo Chain (recovery time < 50 ms @ 250 switches), RSTP/STP, and MSTP for network redundancy
- IGMP snooping and GMRP for filtering multicast traffic

## **:** Specifications

## Technology

#### Standards:

- IEEE 802.3 for 10BaseT
- IEEE 802.3u for 100BaseT(X) and 100BaseFX
- IEEE 802.3ab for 1000BaseT(X)
- IEEE 802.3z for 1000BaseX
- IEEE 802.3x for Flow Control
- IEEE 802.1D-2004 for Spanning Tree Protocol
- IEEE 802.1w for Rapid STP
- IEEE 802.1s for Multiple Spanning Tree Protocol
- IEEE 802.1Q for VLAN Tagging IEEE 802.1p for Class of Service
- IEEE 802.1X for Authentication
- IEEE 802.3ad for Port Trunk with LACP

### **Software Features**

Management: IPv4/IPv6, SNMP v1/v2c/v3, LLDP, Port Mirror, DDM, RMON, DHCP Server/Client, DHCP Option 66/67/82, BootP, TFTP,

and MSTP increase system reliability and the availability of your network backbone. The EDS-G509 series is designed especially for communication demanding applications, such as video and process monitoring, shipbuilding, ITS, and DCS systems, all of which can benefit from a scalable backbone construction.

- Port-based VLAN, IEEE 802.1Q VLAN, and GVRP to ease network planning
- QoS (IEEE 802.1p/1Q) and TOS/DiffServ to increase determinism
- · Port Trunking for optimum bandwidth utilization
- TACACS+, SNMPv3, IEEE 802.1X, HTTPS, and SSH to enhance network security
- SNMPv1/v2c/v3 for different levels of network management
- · RMON for efficient network monitoring and proactive capability
- · Bandwidth management prevents unpredictable network status
- Lock port function for blocking unauthorized access based on MAC address
- Port mirroring for online debugging
- · Automatic warning by exception through e-mail, relay output
- ABC-01 (Automatic Backup Configurator) for system configuration backup

SMTP, RARP, Telnet, Syslog, SNMP Inform, Flow Control, Back Pressure Flow Control

Filter: 802.1Q VLAN, Port-Based VLAN, GVRP, IGMP v1/v2, GMRP Redundancy Protocols: STP, RSTP, MSTP, Turbo Ring v1/v2, Turbo Chain, Link Aggregation

Security: RADIUS, TACACS+, SSL, SSH, Broadcast Storm Protection, Port Lock

Time Management: SNTP, NTP Server/Client, IEEE 1588v2 PTP (software-based) Industrial Protocols: EtherNet/IP, Modbus/TCP MIB: MIB-II, Ethernet-Like MIB, P-BRIDGE MIB, Q-BRIDGE MIB, Bridge MIB, RSTP MIB, RMON MIB Group 1, 2, 3, 9

#### Switch Properties

Priority Queues: 4 Max. Number of VLANs: 64 VLAN ID Range: VID 1 to 4094 IGMP Groups: 256 MAC Table Size: 8 K Packet Buffer Size: 1 Mbit Interface RJ45 Ports: 10/100/1000BaseT(X) auto negotiation speed Fiber Ports: 100/1000BaseSFP slot Console Port: RS-232 (RJ45 connector) DIP Switches: Turbo Ring, Master, Coupler, Reserve Alarm Contact: 2 relay outputs with current carrying capacity of 1 A @ 24 VDC Digital Inputs: 2 inputs with the same ground, but electrically isolated from the electronics.

• +13 to +30 V for state "1"

• -30 to +3 V for state "0"

#### Max. input current: 8 mA **Power Requirements**

Input Voltage: 12/24/48 VDC, redundant dual inputs Operating Voltage: 9.6 to 69 VDC Input Current: 0.69 A @ 24 VDC **Overload Current Protection:** Present Connection: 2 removable 6-contact terminal blocks Reverse Polarity Protection: Present

## **Physical Characteristics**

Housing: Metal IP Rating: IP30 protection **Dimensions:** 87.1 × 135 × 107 mm (3.43 × 5.31 × 4.21 in) Weight: 1510 g (3.33 lb) Installation: DIN-rail mounting, wall mounting (with optional kit)

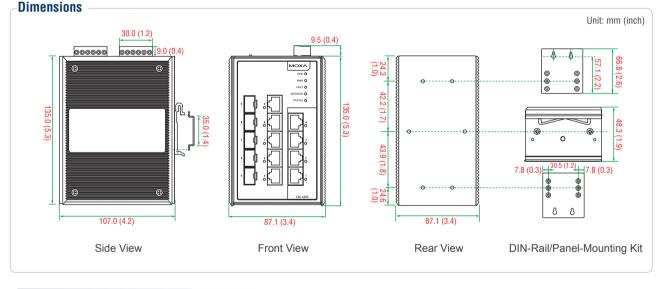
#### **Environmental Limits**

**Operating Temperature:** Standard Models: 0 to 60°C (32 to 140°F) Wide Temp. Models: -40 to 75°C (-40 to 167°F) Storage Temperature: -40 to 85°C (-40 to 185°F) Ambient Relative Humidity: 5 to 95% (non-condensing) **Standards and Certifications** Safety: UL 508, EN 60950-1 EMC: FN 55022/24 EMI: CISPR 22, FCC Part 15B Class A EMS: IEC 61000-4-2 ESD: Contact: 6 kV: Air: 8 kV IEC 61000-4-3 RS: 80 MHz to 1 GHz: 10 V/m IEC 61000-4-4 EFT: Power: 2 kV: Signal: 1 kV IEC 61000-4-5 Surge: Power: 2 kV; Signal: 1 kV IEC 61000-4-6 CS: Signal: 10 V IEC 61000-4-8 Rail Traffic: EN 50121-4 Marine: DNV, GL, LR, ABS, NK Shock: IEC 60068-2-27 Freefall: IEC 60068-2-32 Vibration: IEC 60068-2-6

#### Note: Please check Moxa's website for the most up-to-date certification status. **MTBF** (mean time between failures)

Time: 598.659 hrs Standard: Telcordia (Bellcore), GB Warrantv Warranty Period: 5 years

Details: See www.moxa.com/warranty



## Ordering Information

#### Available Models

EDS-G509: Industrial full Gigabit managed Ethernet switch with 4 10/100/1000BaseT(X) ports, and 5 10/100/1000BaseT(X) or 100/1000BaseSFP slot combo ports, 0 to 60°C operating temperature EDS-G509-T: Industrial full Gigabit managed Ethernet switch with 4 10/100/1000BaseT(X) ports, and 5 10/100/1000BaseT(X) or 100/1000BaseSFP slot combo ports, -40 to 75°C operating temperature Note: The EDS-G509 series switches support 5 100/1000BaseSFP slots. See the SFP-1G and SFP-1FE datasheets for Gigabit/Fast Ethernet SFP module product information.

#### **Optional Accessories** (can be purchased separately)

MXview: Moxa industrial network management software with 50, 100, 250, 500, 1000, or 2000 nodes EDS-SNMP OPC Server Pro: OPC server software that works with all SNMP devices

ABC-01: Configuration backup and restoration tool for managed Ethernet switches, 0 to 60°C operating temperature

DR-4524/75-24/120-24: 45/75/120 W DIN-rail 24 VDC power supplies

MDR-40-24/60-24: 40/60 W DIN-rail 24 VDC power supplies, -20 to 70°C operating temperature RK-4U: 4U-high 19-inch rack-mounting kit

WK-46: Wall-mounting kit, 2 plates with 8 screws

## Package Checklist

- EDS-G509 switch .
- Serial Cable: CN20070
- Protective caps for unused ports . Documentation and software CD
- Hardware installation guide (printed)
- Warranty card

EDS-G509 Series

# **SFP-1G Series**

## 1-port Gigabit Ethernet SFP modules



- > Digital Diagnostic Monitor Function
- > -40 to 85°C operating temperature range (T models)
- > IEEE 802.3z compliant
- > Differential LVPECL inputs and outputs
- > TTL signal detect indicator
- > Hot pluggable LC duplex connector
- > Class 1 laser product, complies with EN 60825-1



## : Specifications

#### Interface

Ethernet Ports: 1

Connectors: Duplex LC Connector or Simplex LC Connector (WDM-type only)

#### **Optical Fiber**

		Gigabit Ethernet SFP									
		SFF	P-SX	SFP	-LSX	SFP-LX	SFP-LH	SFP-LHX	SFP-ZX	SFP-EZX	SFP-EZX-120
Transceiver Type		Multi-Mode		Multi-Mode		Single-Mode	Single-Mode	Single-Mode	Single-Mode	Single-Mode	Single-Mode
Fiber Cable Type		OM1	OM2	OM2	OM1	G.652	G.652	G.652	G.652	G.652	G.652
Typical Distance		300 m	550 m	1 km	2 km	10 km	30 km	40 km	80 km	110 km	120 km
	Typical (nm)	850		1310		1310	1310	1310	1550	1550	1550
Wave- length	TX Range (nm)	830 to 860		1270 to 1355		1280 to 1355	1280 to 1355	1280 to 1340	1530 to 1570	1530 to 1570	1530 to 1570
	RX Range (nm)	770 to 860		1260 t	o 1610	1260 to 1610	1100 to 1600				
Optical Power	TX Range (dBm)	-4 to -9.5		-1 t	0 -9	-3 to -9	-3 to -8	+3 to -4	+5 to 0	+5 to 0	+3 to -2
	RX Range (dBm)	0 to -18		-1 to -19		-3 to -21	-3 to -23	-1 to -24	-1 to -24	-9 to -30	-8 to -33
	Link Budget (dB)	8.5		10		12	15	20	24	30	31
	Dispersion Penalty (dB)	4.3	3.6	5	5	1	1	1	1	1	2

Note: When connecting the SFP-LHX, ZX, EZX, or EZX-120, we recommened using an attenuator to prevent the transceiver from being damaged by excessive optical power.

		WDM Gigabit Ethernet SFP						
		SFP-10A	SFP-10B	SFP-20A	SFP-20B	SFP-40A	SFP-40B	
Transceiver Type		Single	-Mode	Single-Mode		Single-Mode		
Fiber Cable Type		G.6	652	G.6	652	G.652		
Typical D	istance	10 km		20	km	40 km		
	Typical (nm)	TX 1310, RX 1550	TX 1550, RX 1310	TX 1310, RX 1550	TX 1550, RX 1310	TX 1310, RX 1550	TX 1550, RX 1310	
Wave- length	TX Range (nm)	1270 to 1355	1530 to 1570	1270 to 1355	1530 to 1570	1290 to 1330	1530 to 1570	
longth	RX Range (nm)	1480 to 1580	1260 to 1360	1480 to 1580	1260 to 1360	1480 to 1580	1260 to 1360	
Optical Power	TX Range (dBm)	-3 t	0 -9	-2 t	0 -8	+2 to -3		
	RX Range (dBm)	-3 to	-21	-2 to -23		-1 to -23		
	Link Budget (dB)	1	2	1	5	20		
	Dispersion Penalty (dB)	:	2	;	3	1		

Note: WDM-type SFP modules must be used in pairs (e.g., SFP-1G10ALC and SFP-1G10BLC) Note: When connecting the SFP-40A and 40B, we recommend using an attenuator to prevent damage caused by excessive optical power.

Typical Distance: To reach the typical distance of specified fiber transceiver, please refer to formula: Link budget(dB) > dispersion penalty(dB) + total link loss(dB).

#### **Power Requirements**

#### Power Consumption: Max. 1 W

## **Environmental Limits**

Operating Temperature: Standard Models: 0 to 60°C (32 to 140°F) Wide Temp. Models: -40 to 85°C (-40 to 185°F) Storage Temperature: -40 to 85°C (-40 to 185°F) Ambient Relative Humidity: 5 to 95% (non-condensing)

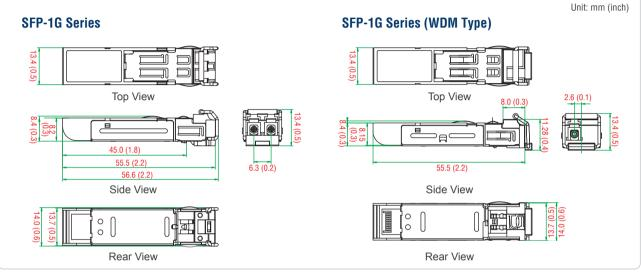
#### **Standards and Certifications**

Safety: CE, FCC, TÜV (EN 60825), UL 60950-1 Marine: DNV, GL

#### Dimensions

#### Warranty

Warranty Period: 5 years Details: See www.moxa.com/warranty



## **:** Ordering Information

	Gigabit Ethernet SF	P Models	WDM Gigabit Ethernet SFP Models				
Standard Temperature Models (0 to 60°C)	Wide Temperature Models (-40 to 85°C)	Transeiver Type	Typical Distance	Standard Temperature (0 to 60°C)	Wide Temperature (-40 to 85°C)	Transeiver Type	Typical Distance
SFP-1GSXLC	SFP-1GSXLC-T*	Multi-Mode	300/550 m	SFP-1G10ALC	SFP-1G10ALC-T	Single-Mode	10 Km
SFP-1GLSXLC	SFP-1GLSXLC-T	Multi-Mode	1/2 Km	SFP-1G10BLC	SFP-1G10BLC-T	Single-Mode	10 Km
SFP-1GLXLC	SFP-1GLXLC-T	Single-Mode	10 Km	SFP-1G20ALC	SFP-1G20ALC-T	Single-Mode	20 Km
SFP-1GLHLC	SFP-1GLHLC-T	Single-Mode	30 Km	SFP-1G20BLC	SFP-1G20BLC-T	Single-Mode	20 Km
SFP-1GLHXLC	SFP-1GLHXLC-T	Single-Mode	40 Km	SFP-1G40ALC	SFP-1G40ALC-T	Single-Mode	40 Km
SFP-1GZXLC	SFP-1GZXLC-T	Single-Mode	80 Km	SFP-1G40BLC	SFP-1G40BLC-T	Single-Mode	40 Km
SFP-1GEZXLC	-	Single-Mode	110 Km	-	-	_	-
SFP-1GEZXLC-120	-	Single-Mode	120 Km	-	-	-	-

\*SFP-1GSXLC-T: -20 to 75°C operating temperature

#### Available Models

Please refer to the Moxa Ethernet SFP Transceiver Products Compatibility Matrix on the next page for available models.

#### Package Checklist -

- SFP-1G module
- Warranty card

# **SFP-1FE Series**

## 1-port Fast Ethernet SFP modules



- > Digital Diagnostic Monitor Function
- > IEEE 802.3u compliant
- > Differential PECL inputs and outputs
- > TTL signal detect indicator
- > Hot pluggable LC duplex connector
- > Class 1 laser product; complies with EN 60825-1



## : Specifications

#### Interface

Ethernet Ports: 1 **Connectors:** Duplex LC Connector **Optical Fiber** 

			Fast Ethe	ernet SFP		
			Р-М	SFP-S	SFP-L	
Transceiver Type		Multi-	Mode	Single-Mode		
Fiber Cable Type		OM1/0M2	62.5/125, 50/125 μm	G.652	G.652	
		OIVIT/OIVIZ	800 MHz*km	0.032		
Typical Dis	stance	2 km	4 km	40 km	80 km	
	Typical (nm)	1310		1310	1550	
Wave- length	TX Range (nm)	1280 t	o 1340	1280 to 1340	1530 to 1570	
	RX Range (nm)	1100 to 1650		1100 to 1600	1100 to 1600	
	TX Range (dBm)	-8 to -18		0 to -5	0 to -5	
	RX Range (dBm)	-3 to	-32	-3 to -34	-3 to -34	
Optical Power	Link Budget (dB)	1	4	29	29	
	Dispersion Penalty (dB)	2	3	1	1	

Note: When connecting the SFP-S or L, we recommend using an attenuator to prevent damage caused by excessive optical power.

#### **Power Requirements** Power Consumption: Max. 1 W **Environmental Limits**

## **Crdering Information**

Operating Temperature: -40 to 85°C (-40 to 185°F) Storage Temperature: -40 to 85°C (-40 to 185°F) Ambient Relative Humidity: 5 to 95% (non-condensing)

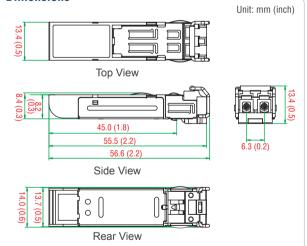
#### **Standards and Certifications**

Safety: CE, FCC, TÜV, UL 60950-1 Marine: DNV, GL

### Warranty

Warranty Period: 5 years Details: See www.moxa.com/warranty

#### Dimensions



Available Models	Port Interface					
Wide Temperature	100BaseFX, Multi-Mode,	100BaseFX, Single-Mode,	100BaseFX, Single-Mode,			
(-40 to 85°C)	LC Connector, 4 km	LC Connector, 40 km	LC Connector, 80 km			
SFP-1FEMLC-T	1	-	-			
SFP-1FESLC-T	-	1	-			
SFP-1FELLC-T	-	-	1			

#### **Available Models**

 $\bigcirc$ 

Please refer to the Moxa Ethernet SFP Transceiver Products Compatibility Matrix on the next page for available models.

#### Package Checklist SFP-1FE module •

- Warranty card